

GOVERNMENT OF KARNATAKA

DEPARTMENT OF HEALTH & FAMILY WELFARE

COVID-19

MEDIA BULLETIN

DATE: 30-03-2023

The first case of Corona Virus infection, which has caused a pandemic resulting in catastrophic health implications and human miseries throughout the globe, was detected in state on 08.03.2020. It was a case of international traveler returning to Bengaluru Urban.

A robust surveillance system with elaborate contingency plan is in place for limiting the spread of the disease.

In the fight against COVID-19 pandemic an effective intervention in the form of COVID vaccination has been implemented in Karnataka since January 16th 2021 as per Government of India operational guidelines.

The state is addressing the ongoing challenge of COVID 19 through the 5 pillars of Management i.e., "Test- Track- Treat- Vaccinate and Adherence to COVID Appropriate Behaviour".

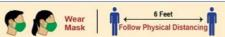
1	Today's Discharges	158						
2	Total Discharges	4035744						
3	Today's Tests Conducted	10701						
4	Total Tests Conducted							
5	New Cases Reported Today (29.03.2023, 00:00 to 23:59)	288						
6	Total Active Cases	1037						
7	Today's Deaths Reported	0						
8	Total Covid Deaths	40280						
9	Total Positive Cases	4077103						
10	Positivity Rate for the day (29.03.2023, 00:00 to 23:59)	2.23%						
11	Weekly Total Positivity Rate [#]	2.89%						
12	Case Fatality Rate (CFR) for the day (29.03.2023, 00:00 to 23:59)	0.00						
13	Weekly Case Fatality Rate [#]	0.21%						

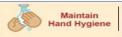
From 24-03-2023 to 30-03-2023

		CUMULATIVE						
SI. No	Intl Airport	No of Intl flights	No of passengers	Passenger tested	Result Recived	Positive Reports	Positive (Mar -2023)	Positive since 2020
1	Bengaluru	30	4196	97	73	0	20	3641
2	Managaluru	5	345	10	7	0	0	678

	Particulars	Cumulative
Α	Total Passengers screened at Air ports	2641533
В	Total Passengers tested at Airports	79121

Date: 30-03-2023







COVID-19 Vaccination coverage report as on 30.03.2023 (3:30 PM) Source: CoWIN Portal district wise report									
	Day 803 (till 3:30 PM)	Cumulative (16.01.2021 to 30.03.2023)							
Achievement of HCW 1st dose	O	766654							
Achievement of HCW 2nd dose	0	767122							
Achievement of HCW Precaution Dose	2	545227							
Achievement of FLW 1st dose	0	946409							
Achievement of FLW 2nd dose	0	949622							
Achievement of FLW Precaution Dose	0	610717							
Achievement of 12-14 years 1st dose	2	2325184							
Achievement of 12-14 years 2nd dose	2	2150715							
Achievement of 15-17 years 1st dose	1	2816405							
Achievement of 15-17 years 2nd dose	1	2719831							
Achievement of 18-44 years 1st dose	10	29396668							
Achievement of 18-44 years 2nd dose	11	29576280							
Achievement of 44-59yrs 1st dose	0	11601244							
Achievement of 44-59yrs 2nd dose	0	11776624							
Achievement of above 60 years 1st dose	О	7321563							
Achievement of above 60 years 2nd dose	1	7450853							
Achievement of 18+ years Precaution Dose	24	6714738							
Achievement of 60+ years Precaution Dose	0	3711301							
Achievement of > 45 years 1st dose	0	18922807							
Achievement of > 45 years 2nd dose	1	19227477							
Total 1st dose administered	13	55174127							
Total 2nd dose administered	15	55391047							
Total Precaution Doses administered	26	11581983							
Total Achievement	54	122147157							
Severe AEFIs	0	2							
Serious AEFIs	0	23							

LABORATORY DATA

Test done details -29-03-2023


Date	Rapid Antigen Detection Test	RT PCR & Other methods	Total Test
Today	5258	5443	10701
Cumulative Total (For 2023 till today)	197417	345191	542608
Cumulative Total (For 2022)	3165442	9977684	13143126
Cumulative Total (For year 2021)	6954678	35436679	42391357
Cumulative Total (for year 2020)	3726803	10469262	14196065
Cumulative Total (Tilldate)	14044340	56228816	70273156

	Genome Sequencing COVID -19 Variants identified till date.											
SI.		March 20	21- Dec-2021	Jan-2022	?- Dec-2022	Jan	-Mar-2023	Gra	and Total			
No.	VoC/VoI	VOC % reported contribution		VOC reported	% contributio	VOC reported	% contribution	VOC reported	% contribution			
1	Alpha	156	3.50%	-	-	-		156	0.79%			
2	Beta	8	0.20%	-	-	-		8	0.04%			
3	Delta & its Sublineages	4027	90.70%	599	4.02%			4626	23.56%			
4	Others (ETA/kappa/ pango)	184	4.10%	961	6.45%	104	28.30%	1249	6.34%			
5	Omicron of Which	66	1.50%	13319	89.50%	263	71.66%	13648	69.32%			
5a	BA 1.1.529	62	93.90.%	1809	13.58%	2	0.76%	1873	13.77%			
5b	BA1	4	6.10%	132	0.99%			136	1.00%			
5c	BA2	-		9904	74.53%	16	6.08%	9920	72.68%			
5d	BA3	-	-	19	0.14%			19	0.13%			
5e	BA4	-	-	102	0.76%	0		102	0.75%			
5F	BA5	-	-	1132	8.49%			1132	8.32%			
	(i) XBB			221	1.65%	245	93.15%	466	3.41%			
	Total	4441		14879		367		19687				

^{*}Data received from SSU.









Programmatic Updates

Mental Health Counselling Data (held on 29.03.2023)

No of patients counselled	Cumulative No of patients counselled
2	2808036

1	Karnataka has operationalised State Control Room & District Control Room for real time monitoring, address COWIN portal issues, AEFI queries and media scanning.
02	"Corona Watch" Mobile AP-P- can be downloaded from https://covid19.karnataka.gov. in In this app you can see
	the spots visited by Positive Patients up to 14 days Prior to testing Positive. Also, it shows the nearest First
	Respondent Hospitals and Helpline numbers.
03	During the COVID-19 lockdown period, for assisting public on fever, cold, cough & respiratory Problems
	a unique helpline Number 14410 called "Apthamitra" has been started by Government of Karnataka. 210 lines
	have been reserved for receiving calls of COVID-19.
04	To know the Result of the Covid test using SRF ID, please followthe link-
	https://www.covidwar.karnataka.gov.in/service1

Appeal to Public: Any individual who has been in personal contact with COVID-19 infected person must remain in Home Isolation irrespective of having any symptoms or not. Also, should self-notify if symptomatic to nearest Government Hospital or free call "Aptamitra" Helpline 14410. Follow COVID appropriate behavior such as maintain personal hygiene, wear mask covering both nose and mouth, use tissue paper/handkerchief while coughing or sneezing, frequently wash hands with soap and water or use hand sanitizer, maintain social distance and avoid attending mass social gatherings etc.,

All the Guidelines and Advisories are available at State Health and Family Welfare Department Website:

https://karunadu.karnataka.gov.in/hfw/kannada/Pages/covid-19.aspx

Govt. of Karnataka Official COVID-19 Information Website:

http://covid19.karnataka.gov.in

Date: 30-03-2023

COVID-19 Vaccination Program Information:

	District wise COVID-19 vaccination coverage																				
_	7000		200 200	h (2000)	Cı	umulat	ive till	1000	CONTRACTOR	8 198	4 10000	80000	2 50200	overage	in CoWI	N Portal)	Ashiavamant		SEW NO.		
	District	Achievem	ent Health C	are Worker	Achievem	ent Front Li	ine Worker		ent of 12-14 ears		ent of 15-17 ars		ent of 18-44 ears	Achievement	of 45+ years	Achievement of 18+ years	Achievement of 60+ years		Total Ac	chievement	
SLNo.		1st Dose	2nd Dose	Precaution Dose	1st Dose	2nd Dose	Precaution Dose	1st Dose	2nd Dose	1st Dose	2nd Dose	1st Dose	2nd Dose	1st Dose	2nd Dose	Precaution Dose	Precaution Dose	1st Dose	2nd Dose	Precaution Dose	Total Doses Administered
1	BBMP	210432	207280	99814	382052	373682	146774	297521	254685	361874	356128	5759091	5674033	2678552	2645479	847755	402718	9689522	9511287	1497061	20697870
2	Belagavi	44528	44845	38293	69155	69213	56500	188091	177662	232788	227724	2093254	2142165	1438683	1477869	408754	292400	4066499	4139478	795947	9001924
3	Mysore	40382	40875	27151	36042	36593	21804	109409	108266	135339	134858	1389161	1409772	1035511	1056072	509289	216950	2745844	2786436	775194	6307474
4	Bellary	22180	22599	20199	21523	21524	14633	126598	119998	157176	151503	1304893	1325520	749176	770578	404866	142773	2381546	2411722	582471	5375739
5	Tumkur	22971	23071	19934	20666	21978	14541	90168	81739	100682	97151	1077507	1079289	914909	928243	185985	113582	2226903	2231471	334042	4792416
6	Kalaburgi	23725	24007	14425	25978	26079	17282	120383	105082	151095	129137	1159555	1183568	658624	685824	154612	77833	2139360	2153697	264152	4557209
7	Vijayapura	16706	16991	12781	27566	27575	23902	100525	98473	118089	106921	1036558	1015798	640368	645098	253924	124411	1939812	1910856	415018	4265686
8	Dakshina Kannada	50266	48863	30221	14149	14562	12270	71765	67971	96011	95114	946338	955110	707647	712649	115692	89950	1886176	1894269	248133	4028578
9	Dharwad	22160	22259	19827	18317	18856	20101	74375	64792	84028	79647	902948	908848	567542	583076	186570	94079	1669370	1677478	320577	3667425
10	Hassan	17500	17788	14432	18297	18898	13927	51464	49004	60606	58282	734311	741692	610340	623356	239684	186420	1492518	1509020	454463	3456001
11	Bagalkot	18111	18325	14015	26216	26195	14267	81931	71988	93039	88739	841115	838744	538130	544685	148263	91863	1598542	1588676	268408	3455626
12	Mandya	15343	15590	14152	14442	15038	13655	54427	51484	60344	59909	691623	715261	633306	653055	254385	187866	1469485	1510337	470058	3449880
13	Raichur	14963	15297	13450	11493	11952	12244	86775	82066	82595	81068	874105	882356	465394	475558	206949	78311	1535325	1548297	310954	3394576
14	Bangalore Urban	35048	34254	21038	28908	30727	29192	56462	50752	62395	61672	950376	931881	388679	378100	231047	66281	1521868	1487386	347558	3356812
15	Chitradurga	13633	14283	14926	30005	29676	33502	60740	54835	75408	73273	701029	706883	541264	549511	166037	134435	1422079	1428461	348900	3199440
16	Shimoga	23172	22800	14411	18198	18050	9741	58274	49861	72266	70071	736037	731617	555689	562897	166948	81250	1463636	1455296	272350	3191282
17	Bidar	13603	13864	11780	22583	22960	16999	73134	67095	87232	85291	739640	764312	487462	510320	117480	79173	1423654	1463842	225432	3112928
18	Davanagere	15959	15944	11748	15943	16331	8424	54102	53396	79832	79130	697429	705373	519648	532566	198551	103088	1382913	1402740	321811	3107464
19	Kolar	14830	15157	13878	17451	18127	19243	55059	51971	76044	72652	721707	750053	452199	470947	204214	130735	1337290	1378907	368070	3084267
20	Haveri	9738	9896	8819	9053	9505	8477	59515	59135	76739	73329	727793	730010	460341	471159	128549	77299	1343179	1353034	223144	2919357
21	Koppal	10231	10364	11131	12269	12634	12547	67181	66480	84049	82476	626507	621332	355389	366640	213341	90153	1155626	1159926	327172	2642724
22	Uttar Kannada	15452	15548	13495	11067	11394	9333	44645	44058	57304	56262	575223	578275	472861	482341	131428	95681	1176552	1187878	249937	2614367
23	Udupi	24295	24330	19030	7315	7576	6916	35901	35876	49362	48965	510660	506901	463478	463261	146958	149997	1091011	1086909	322901	2500821
24	Chikkaballapur	9716	9921	9147	10770	11066	8874	44788	43144	59063	58221	546842	546750	417652	425497	200090	95205	1088831	1094599	313316	2496746
25	Yadgir	6255	6430	6433	17768	17816	12801	63198	52338	63322	58143	529629	547831	290156	306072	184143	59924	970328	988630	263301	2222259
26	Bangalore Rural	11354	11622	10572	17601	18590	16418	39917	37791	41387	40119	513249	553637	297419	298342	165772	54409	920927	960101	247171	2128199
27	Ramanagara	9262	9593	9106	12908	13422	13476	34080	31281	40087	38895	450501	463213	357906	365748	140828	121132	904744	922152	284542	2111438
28	Chikamagalur	10132	10319	8757	7874	8249	4976	33889	33572	42414	42261	423084	435203	379090	383993	131137	76231	896483	913597	221101	2031181
29	Gadag	10371	10528	9201	8980	9233	7034	41930	38755	59185	57720	487443	480970	313461	317798	89456	62202	921370	915004	167893	2004267
30	Chamarajanagar	7992	8112	7255	7017	7222	6481	30428	28833	32327	31756	427974	419891	351596	357697	114833	93019	857334	853511	221588	1932433
31	Kodagu	6344	6367	5806	4803	4899	4383	18509	18332	24323	23414	221086	229992	180335	183046	67198	41931	455400	466050	119318	1040768
	Total	766654	767122	545227	946409	949622	610717	2325184	2150715	2816405	2719831	29396668	29576280	18922807	19227477	6714738	3711301	55174127	55391047	11581983	122147157

Date: 30-03-2023





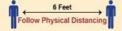




	Districtwise Abstract of COVID-19										
SI. No	District Name	Today's Positives	Total Positives	Today's Discharges	Total Discharges	Total Active Cases	Today's Reported Covid Deaths	Total Covid Deaths	Death due to Non-Covid reasons		
1	Bagalakote	2	41218	0	40842	7	0	369	0		
2	Ballari	18	117535	7	115689	56	0	1788	2		
3	Belagavi	2	101844	2	100830	6	0	1006	2		
4	Bengaluru Rural	5	80441	5	79508	20	0	913	0		
5	Bengaluru urban	143	1879946	43	1862463	487	0	16995	1		
6	Bidar	2	30083	1	29651	8	0	420	4		
7	Chamarajanagara	1	44388	0	43842	7	0	528	11		
8	Chikkaballapura	0	56214	0	55745	6	0	462	1		
9	Chikkamagaluru	13	58138	1	57683	48	0	407	0		
10	Chitradurga	4	46652	0	46399	11	0	242	0		
11	Dakshina Kannada	2	137231	2	135361	135361 8		1852	10		
12	Davanagere	3	58213	4	57578	7	0	628	0		
13	Dharwada	1	86430	6	85009	4	0	1410	7		
14	Gadag	0	30702	0	30363	0	0	339	0		
15	Hassana	9	145905	4	144565	29 0		1309	2		
16	Haveri	1	27255	2	26575	5	0	675	0		
17	Kalaburagi	9	77771	3	76838	41	0	892	0		
18	Kodagu	0	50912	0	50552	5	0	354	1		
19	Kolara	6	64315	0	63635	13	0	667	0		
20	Koppala	0	41596	0	41049	2	0	545	0		
21	Mandya	2	102482	1	101767	3	0	712	0		
22	Mysuru	11	234182	5	231549	58	0	2575	0		
23	Raichuru	3	46356	1	45974	13	0	369	0		
24	Ramanagara	0	31337	0	30986	2	0	349	0		
25	Shivamogga	46	85174	63	83861	166	0	1146	1		
26	Tumakuru	2	160883	0	159658	2	0	1223	0		
27	Udupi	1	96468	0	95914	4	0	550	0		
28	Uttara Kannada	2	72116	7	71287	10	0	819	0		
29	Vijayapura	0	41252	1	40721	9	0	522	0		
30	Yadagiri	0	30028	0	29817	0	0	211	0		
31	Others*	0	36	0	33	0	0	3	0		
Total 288 4077103 158 4035744 1037 0 40280 42								42			













Annexure – I

			Today's Discharges
Sl.No	District Name	Total	Patient Number*
1	Bagalakote	0	0
2	Ballari	7	4131934 4132057 4132453 4132458 4132462 4132465 4132005
3	Belagavi	2	4132476 4132497
4	Bengaluru Rural	5	4132294 4132602 4132608 4132610 4132612
5	Bengaluru Urban	43	4132372 4132373 4132380 4132381 4132395 4132410 4132412 4132413 4132330 4132332 4132333 4132339 4132343 4132344 4132345 4132349 4132352 4132354 4132356 4132359 4132360 4132334 4132342 4132347 4132492 4132414 4132417 4132525 4132531 4132331 4132405 4132408 4132738 4132658 4132203 4132340 4132346 4132335 4132341 4132398 4132416 4132420 4132421
6	Bidar	1	4132598
7	Chamarajanagara	0	0
8	Chikkaballapura	0	0
9	Chikkamagaluru	1	4132212
10	Chitradurga	0 2	0 4132676 4132686
11	DakshinaKannada	4	4132451 4132485 4132500 4133402
12 13	Davanagere Dharwada	6	4132586 4132962 4132963 4133141 4133143 4133182
14		0	0
15	Gadag Hassana	4	4132469 4132471 4132501 4132538
16	Haveri	2	4132692 4132865
17	Kalaburagi	3	4132375 4132376 4132377
18	Kodagu	0	0
19	Kolara	0	0
20	Koppala	0	0
21	Mandya	1	4132710
22	Mysuru	5	4132175 4132527 4132528 4132534 4132543
23	Raichuru	1	4132632
24	Ramanagara	0	0
25	Shivamogga	63	4132718 4132720 4132721 4132722 4132723 4132724 4132729 4132730 4132732 4132733 4132735 4132736 4132737 4132740 4132741 4132742 4132747 4132748 4132750 4132751 4132752 4132755 4132579 4132590 4132611 4132651 4132659 4132687 4132701 4132702 4132704 4132705 4132706 4132708 4132709 4132712 4132713 4132714 4132582 4132584 4132589 4132592 4132603 4132609 4132613 4132621 4132637 4132645 4132653 4132661 4132667 4132669 4132673 4132675 4132678 4132703 4132715 4132716 4132717 4132719 4132727 4132731 4132744
26	Tumakuru	0	0
27	Udupi	0	0
28	Uttara Kannada	7	4132684 4132693 4132643 4133140 4133154 4133165 4133166
29	Vijayapura	1	4132206
30	Yadagiri	0	0
	Total	158	

^{*} Patient numbers are State P Code

Annexure – 2

Date: 30-03-2023

No COVID-19 Death reported today.







